

Z-Bar pendant rectangle Standard Configuration with Expandability

The Z-Bar pendant rectangle is available in two standard sizes and can be used in countless settings. Perfect for a minimalist approach to lighting a dining room table, adds a modern touch to a basement bar, contributes sophistication to a hall or entry way. In three standard finishes, it can be enjoyed as a stand-alone configuration, or can be "expanded" into custom arrangements. Utilize Koncept's dedicated web application to join multiple rectangles together or combine with other Z-Bar Pendants. This timeless pendant is compatible with Koncept's line of horizontal and vertical acoustic panels.

Standard Configurations



Rectangle (with 36" light bars)



koncept.com

Rectangle (with 48" light bars)

Standard Configurations

Lumens: 36-R: 2400 / 48-R: 3300 Energy Consumption: 36-R: 45 W / 48-R: 55 W

Rated Lifespan >60,000 hours

Color Rendering Index (CRI): 90

Compatible with ELV wall dimmers*, 1-10V control Brightness Adjustability:

Material: Aluminum, plastic

Cable length: 10'

Safety Rating: C-UL-US Certified, CE

Warranty: 5 years; 1 year for hardwire driver

120V (canopy), 277V (canopy) 100 - 240V, 277V (remote transformer) Voltage:

Standard Finishes: Matte black, matte white, silver IES:

Visit koncept.com/zbarpendant for IES files

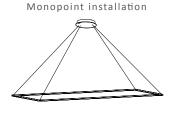
*Visit koncept.com/dimmers for information on compatible dimmers.

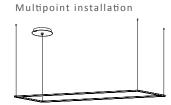
Remote transformers are only compatible with 1-10V dimmers.

Custom installations using multiple pendants will utilize a remote transformer as opposed to a canopy mount.

Power placement

There are two ways to mount the Z-Bar pendant Rectangle using the canopy: monopoint installation or multipoint installation.



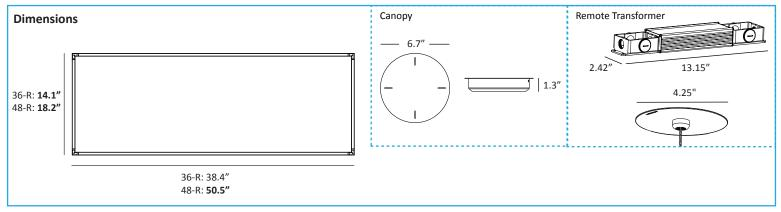


How to specify

- 1. Choose an option from each column and enter into the appropriate fields at the bottom.
- 2. Submit this "SKU" to sales@koncept.com, along with any questions.

	ZBP	Light Bar Length (in) (this is length of each light bar, NOT length of fixture.) 36 48	Model R	2,700* 3,000 (SW) 3,500* 4,000* 4,500* 5,000*	Silver (SIL)	Mount Canopy (CNP)** Remote Transformer (RTM)**
Order example:	ZBP -	16 -	R	- SW	- SIL -	RTM

^{**}Remote Transformer is recommended for any configuration requiring more than 40 W energy consumption. Additional lead time/charges may be applied to non-stocked options



LEED information

Integrative Process

To support high-performance, cost-effective project outcomes through an early analysis of the interrelationships among systems.

Koncept's LED lighting fixtures operate at high efficacy, therefore helping to minimize energy costs. All Koncept lighting fixtures are dimmable so that occupants can choose the appropriate setting to avoid energy overuse.

Interior Lighting

To promote occupants' productivity, comfort and well-being by providing high-quality lighting.

Koncept's entire line of hardwired lighting fixtures are dimmable. Users can adjust the brightness settings to suit their needs. Furthermore, all products utilize high quality LED light sources with CRI over 80 and L90 rated lifespan over 60,000 hours.





Z-Bar pendant rectangle custom configuration

koncept.com

Standard Configurations with Expandability

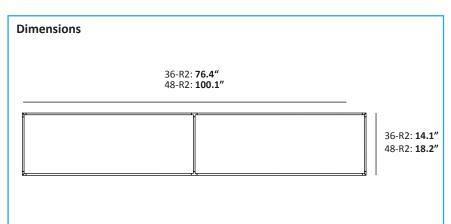
There are many possible custom configurations based on pre-configured designs. Below are samples of what can be specified. For fully custom configurations, please see the Custom Configurations section.

R2

The R2 consists of two rectangles with one shared light bar.

36-R2: 1500 / 48-R2: 2000 Lumens: 36-R2: 59 W / 48-R2: 81 W Energy Consumption:

Order Example: ZBP-36-R2-SW-MTB-RTM

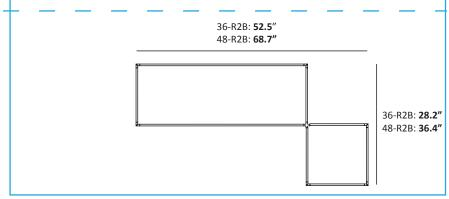


R2B

The R2B consists of one rectangle and one square, with one shared joint.

Lumens: 36-R2B: 3900 / 48-R2B: 5100 **Energy Consumption:** 36-R2B: 66 W / 48-R2B: 85 W

Order Example: ZBP-48-R2B-SW-SIL-RTM



How to specify

- 1. Utilize the free online configurator at koncept.com/speconline.
- 2. Choose an option from each column and enter into the appropriate fields at the bottom.
- 3. Submit this "SKU" to sales@koncept.com, along with any questions.

	ZBP	Light Bar Length (in) (this is length of each light bar, NOT length of fixture.) 16* 24*	Model R2 R2B	2,700* 3,000 (SW) 3,500* 4,000*	Finish Silver (SIL) Matte Black (MTB) Gold (GLD)	Mount Remote Transformer (RTM)
		36 48		4,500* 5,000*		
Order example:	ZBP -	48	R2 -	SW -	GLD	- RTM

^{*}Custom

Remote Transformer is recommended for any configuration requiring more than 40 W energy consumption Additional lead time/charges may be applied to non-stocked options

LEED information

Integrative Process

To support high-performance, cost-effective project outcomes through an early analysis of the interrelationships among systems.

Koncept's LED lighting fixtures operate at high efficacy, therefore helping to minimize energy costs. All Koncept lighting fixtures are dimmable so that occupants can choose the appropriate setting to avoid energy overuse.

Interior Lighting

To promote occupants' productivity, comfort and well-being by providing high-quality lighting.

Koncept's entire line of hardwired lighting fixtures are dimmable. Users can adjust the brightness settings to suit their needs. Furthermore, all products utilize high quality LED light sources with CRI over 80 and L90 rated lifespan over 60,000 hours.

