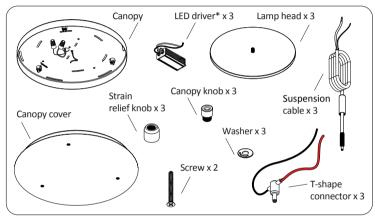
## Yurei pendant

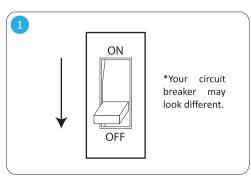
## Assembly Instructions Suspension mount



For video instructions, or instructions in other languages, please scan the QR code, or visit www.koncept.com/Yurei

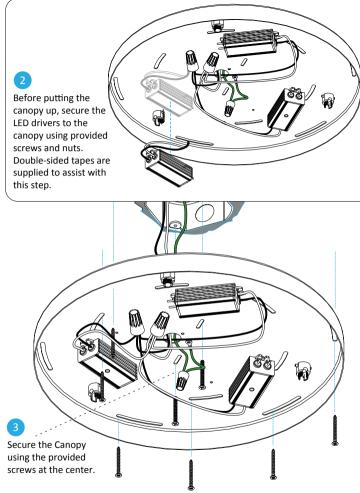


\* LED drivers are inside the single unit canopy included with each pendant

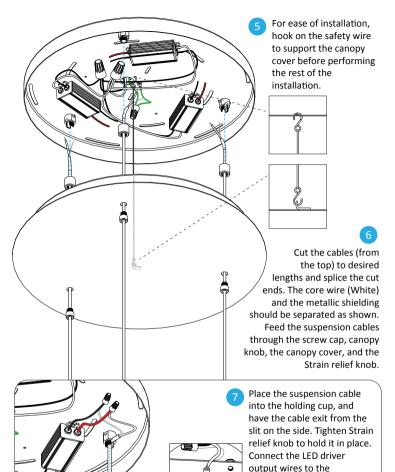




Shock Hazard. Electric shock could result in serious injury or death. Make sure circuit breaker is set to OFF before installation. Must be installed by a qualified electrician.



Connect all 3 sets of Hot, Neutral and Ground per illustrated and affix LED drivers to the junction box. Further support the canopy by evenly screwing on supporting screws.



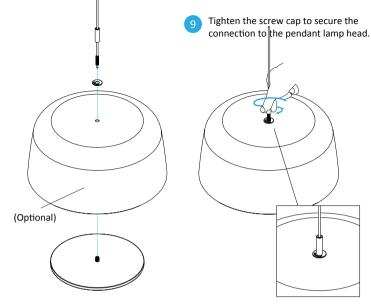
suspension cable. Connect

core wire. Connect the black

wire to the metallic shielding.

Repeat on all three cables.

the red wire to the white



Connect the cable to the pendant head.

Optional: Sandwich a lamp shade in the middle. Place the provided washer on top of the shade (or the lamp head if not using a shade.

## Specifications

## Yurei pendant (Circular 3)

Model YUP-C3-SW-???

Yurei pendant with lamp shade (Circular 3)

Model YUP-C3-SW-???+????

Koncept Inc. 429 E. Huntington Drive Monrovia, CA 91016, USA Phone: 323-261-8999 Fax: 323-261-8998 Customer Support: support@koncept.com

Web Address: www.koncept.com

